

MIRANDA Lounge



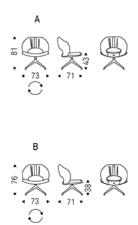
Описание товара

Swiveling armchair with 4 spokes base in aluminium or fixed base in titanium \bigcirc GFM11 \bigcirc ' bronze \bigcirc GFM18 \bigcirc ' graphite \bigcirc GFM69 \bigcirc ' pearl \bigcirc GFM70 \bigcirc or black \bigcirc GFM73 \bigcirc embossed lacquered steel \therefore Cover in fabric ' micro nubuck ' soft leather or synthetic leather as per sample card \therefore The cover is not removable \therefore



MIRANDA Lounge

размеры







MIRANDA Lounge

отделки : ????

??????





отделки : ????????







974 CAPRI



?????







micro nubuck



glove ????

| GLV02 DOVER | GLV03 ECRÙ | GLV05 CORDA | GLV07 ARGO | GLV11 TAUPE | GLV14 PLATOON | GLV15 CARBON |
|--------------|-------------|----------------|------------|-------------|---------------|--------------|
| GLV17 HORNET | GLV12 OLIVA | GLV18 BARRIQUE | | | | |
| T10 | | | | | | |





T20



F041

CATTELAN ITALIA s.p.a. - Via Pilastri 19, 36030 Carrè, Vicenza, Italy - Phone: +390445318711 - Fax: +390445314289 - E-mail: info@cattelanitalia.com - www.cattelanitalia.com



D088 D084 B070 B004 D036 F043 F048 B146 F120 B063 A151 B115 B062 F015 B092 B137 A181 B162 B149 A007 A155



F102

T40

T50





B138 F103 B139 D075 B167 B095 B140 F101 D109 A174 A180 B164 D037 D038 B061 D100 F044 F014 B163 T70 D025 D074 A006 F169 D040 F127 B093 D023 F122 F013 A175 B132 F045 D039 F012 A009 F029 D134 D079

T60



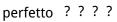







glove ??????????







nabuk ????



magnifica ????





GENERAL TERMS AND MAINTENANCE

The **SOFT LEATHER** is a natural material A non uniformity in the wrinkle's drawing and small defects must be considered a feature that certifies the quality of leather The leather undergo over time a slight discoloration 'either with exposure to direct sunlight or to sources of heat Be careful with straps 'studs' buttons or other sharp metal objects that could scar the surfaces

MAINTENANCE : It is a good practice to remove the dust ' which often clogs the pores ' not allowing the natural perspiration ` Always use a soft ' dry cloth ` Avoid using brushes that can damage the surface ` The removal of stain is extremely difficult as in the case of grease spots ' ink and alcohol ` Good results can be obtained by acting promptly with soapy water or mild detergent ' rinse and wipe dry immediately with a soft cloth ` Avoid alcohol ' acetone ' trichlorethylene ' detergents or abrasives `

CATTELAN ITALIA **LEATHERS** are produced with selected cow leathers ' tanned and dyed with products that do not contain substances harmful to human health ' in full compliance with the current regulations

MAINTENANCE : see the instructions for the soft leather

The **SYNTHETIC LEATHER, SYNTHETIC NUBUCK and MICRO NUBUCK** is a special ecological fabric similar to leather or hide even if not realized with animal material ⁺ Has excellent physiological and hygienic qualities and is harmless from the toxicological point of view ⁺ It does not cause dust allergies ⁺ High resilience is finally a good guarantee of durability ⁺

MAINTENANCE : requires no special care in case of stains wipe with a damp cloth Use neutral specific products Do not use brushes ' grease ' petrol or acetone which will damage the surfaces in the surfaces in the surface in the surface in the surface is the surf

FABRICS With regard to fiber composition ' technical specifications and maintenance instructions ' please find information on our website www cattelanitalia com Finishes section

PAINT, LACQUER and EMBOSSED PAINT the main features are light and corrosion resistant . The embossed painting also makes the surface more resistant to scratches ' thanks to its grainy film .

MAINTENANCE For normal cleaning 'use a slightly damp soft cloth Do not use abrasive cleaners 'solvents 'ammonia 'acetone In case of stains ' remove them with a solution of mild soap and water ' taking care to dry the wet surfaces

The **WOOD** that is used for all CATTELAN ITALIA products is sourced only from the finest ecologically sustainable forest plantations and each piece has been treated using the least invasive processes as not to affect its natural beauty ' but importantly guarantees the longevity and durability over the years of use ' Wood is a natural material and as such ' it will continue to change in appearance which will further enhance its natural look ' Minor variations of tone ' the presence of knots ' veins and burn marks are all testament to the uniqueness and authenticity that each piece of wood will possess ' MAINTENANCE : Please read the care instructions for lacquer

LAMINATE is a material highly resistant to shocks ' water ' steam ' heat ' stains ' light ' and chemical agents ' MAINTENANCE : To remove stubborn stains use a damp cloth with water and liquid detergent '

MARBLE and NATURAL STONES are protected by a layer of water • oil repellent that protects surfaces ` The lead polishing gives to the slab 's surface gloss and resistance to light and hard weather conditions ' which gives a guarantee of excellent durability `

MAINTENANCE : For proper cleaning and surface protection of natural stone or granite use specific products according to their use 'Do not use harsh detergents that can dull the surface and affect the water + oil repellent treatment 'It is advisable to clean ' protect and polish only with specific products for natural stone or granite for a long + term durability

The making of the **CERAMIC** used for all CATTELAN ITALIA ceramic tables is an innovative process It begins with the wet grinding of natural materials such as clay 'granite and ceramic particles that are in powder form 'which then are all compacted down together in a process known as 'firing 'MAINTENANCE Ceramic tops should be cleaned with a wet sponge and a mild detergent Do not use abrasive cleaning products Do not use a steam cleaner For best results ' it is recommended that you use a limestone cleaning gel It is best to remove fresh stains as quickly as possible as there is the potential risk that over time the stain can penetrate the pores of the ceramic In the event that a stain has been present on the ceramic for some time ' use a solution mixed from bicarbonate soda and water ' Rub the surface ' allowing the solution to penetrate the stain ' and then wipe it off with a wet sponge

CLAY is a thin ' multi · layer coating and each layer is applied manually with a spatula and naturally dried The processing is completed with a last protective coating to preserve the surface and the natural opacity of the material Natural colours and finishes are the result of soils mixing during the production process of clay and its mixtures The appearance of imperfections is to be considered as a distinctive feature of the hand · worked material MAINTENANCE protect the surface from falling blunt objects ' avoid direct contact with flames or very hot objects ' For daily cleaning ' use a soft cloth with water and mild neutral detergents and dry the surface with a soft cloth or absorbent paper ' Remove food residues ' liquids or greases within a few hours to avoid permanent stains

GLASS, CRYSTALART and MIRRORS ' all glass ' tempered or not ' have safety features such as to match the requirements ' MAINTENANCE : Avoid using abrasive materials that can damage the surface permanently ' For the mirrors ' it is recommended to use only a soft cloth dampened with alcohol '

POLYURETHANE belongs to a large class of compounds called polymers Polyurethane is made through a process known as 'condensation ' which allows the polyurethane to be moulded into any shape Once the process of condensation is complete and the desired shape has been formed ' the end result is that the shaped cannot be unchanged As a result and by using the right elements ' the desired requirement of softness and comfort can be met MAINTENANCE : For normal cleaning ' use a damp cloth ' Do not use abrasive cleaning products such as ammonia or solvents ' To remove spots ' use a solution mixed from water and mild soap and ensure that you dry the affected area immediately after wiping it



INSTRUCTIONS

If you must assemble components ' follow all instructions included in the packaging ' Screws ' bolts and other fastening parts should preferably be tightened by hand ' Do not use power tools ' In case of difficulty ' please contact your dealer for any assistance ' Do not use the product for uses other than those related to the category it belong '

DISPOSAL

After use do not dispose of the furniture in the environment 'Entrust to specialized companies for the recovery and / or disposal '

WARRANTY

This Certificate of Guarantee apply to all CATTELAN ITALIA products ' and is valid only in cases where the item purchased is defective or fails to fulfil compliance to the objective descriptions and aspects of quality and performance made by the seller or the producer ` The warranty applies to the product up to 2 years after delivery ` The warranty is supplied at the moment of the sale and is valid only in the presence of data and stamp of the dealer ' the bill of lading or receipt ` The warranty is valid only for defects of conformity existing at the delivery thereof and excludes any other type of defect source later if not objectively recognized ` Are also excluded from application of the Warranty Certificate the following aspects : transport damage ' damage or breakdown products as a result of improper handling and / or storage at the warehouse store or distributor ' faults and deterioration from use ' scratches and abrasions ' stains ' exposure to water ' direct sunlight ' excessive heat or cold ' vandalism ' misuse ' misapplication and / or incorrect use of the product ' improper handling of materials supplied by the customer and tampering or attempted repair of the goods without written permission by CATTELAN ITALIA

These information are based on data published in our latest online pricelist. Cattelan Italia reserves the right to change or improve any product without any notice.